Is Now Part of

to make changs witbut further notice to anyproducts here arisingput of the application or use of anyproduct or of Semiconductor products, including compliance with



To learn more about ON Semiconductor, please visit our website at <u>www.onsemi.com</u>

November 2013



L272 / L272A Dual Power Operational Amplifier

Features

- Output Current up to 0.7 A
- Operates at Low Voltage (V_{S(MIN)} = 4 V)
- Low Saturation Voltage ($I_P = 0.5 \text{ A}, V_O = 1.5 \text{ V}$)
- Thermal Shutdown (TSD = 160°C)
- Ground-Compatible Inputs
- Large Common Mode & Differential Mode Range

Applications

- Servo Amplifier
- Power Supply
- Compact Disc
- VCR
- Monitor

| L272M -40 to +85°C L272AM MDIP 8L Rail Rail | Part Number | Operating Temperature Range | Top Mark | Package | Packing Method |
|--|-------------|-----------------------------|----------|---------|----------------|
| E272AM MDIP 8L Rail | | -40 to +85°C | | | |
| | | | <u> </u> | MDIP 8L | Rail |
| | | | | | |
| | | | | | |
| | | | | | |
| | | | | | |
| | | | | | |
| | | | | | |
| | | | | | |
| | | | | | |
| | | | | | |
| | | | | | |
| | | | | | |
| | | | | | |
| | | | | | |
| Block Diagram | | | | | |

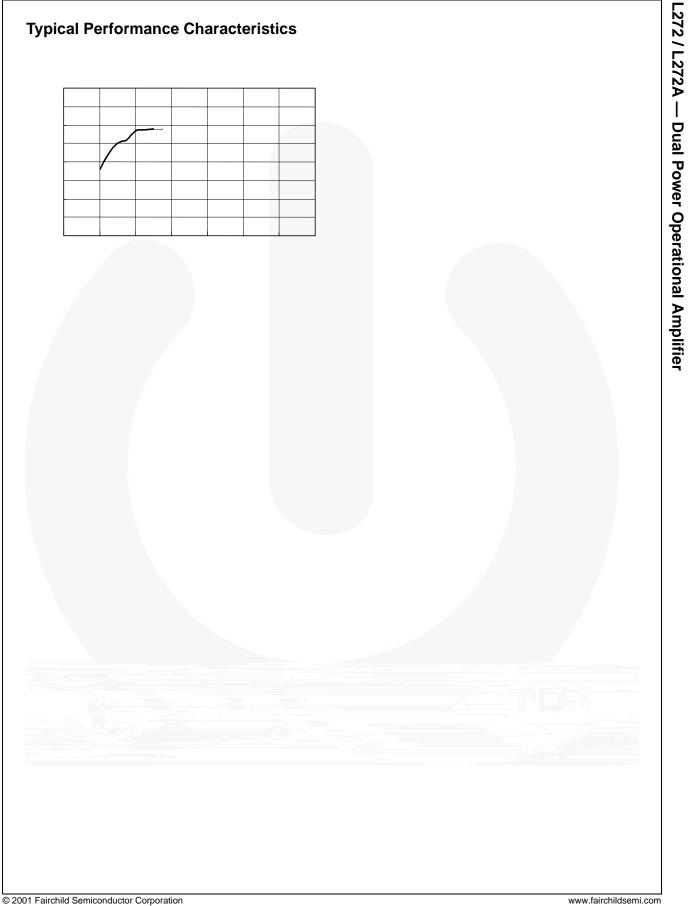



Absolute Maximum Ratings⁽¹⁾

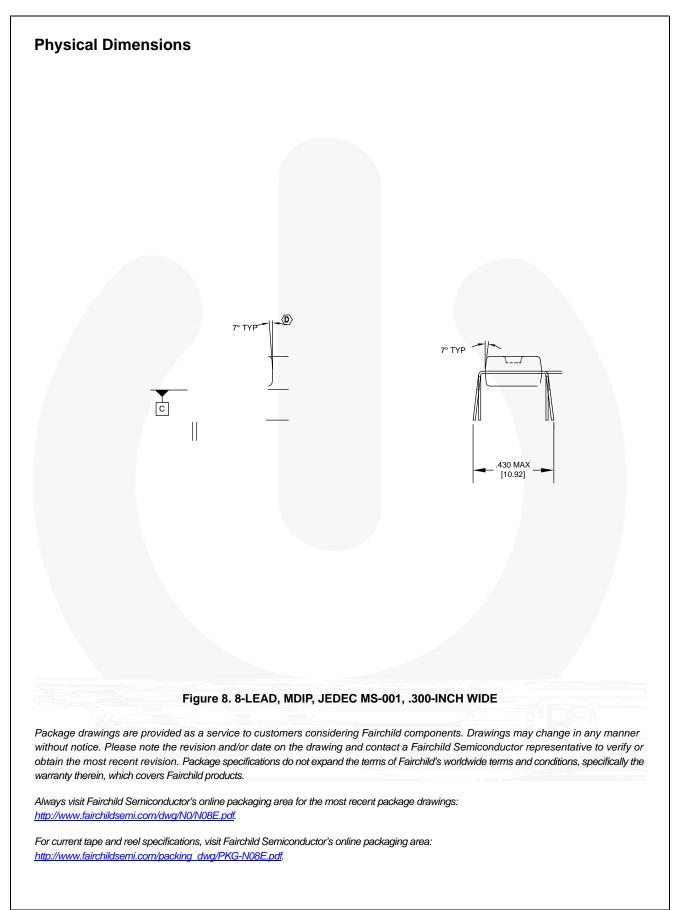
Stresses exceeding the absolute maximum ratings may damage the device. The device may not function or be opera-











L272 / L272A — Dual Power Operational Amplifier

The following includes registered and unregistered trademarks and service marks, owned by Fairchild Semiconductor and/or its global subsidiaries, and is not intended to be an exhaustive list of all such trademarks.

AccuPower™ A

ON Semiconductor and are trademarks of Semiconductor Components Industries, LLC dba ON Semiconductor or its subsidiaries in the United States and/or other countries. ON Semiconductor owns the rights to a number of patents, trademarks, copyrights, trade secrets, and other intellectual property. A listing of ON Semiconductor's product/patent coverage may be accessed at www.onsemi.com/site/pdf/Patent-Marking.pdf. ON Semiconductor reserves the right to make changes without further notice to any products herein. ON Semiconductor makes no warranty, representation or guarantee regarding the suitability of its products for any particular purpose, nor does ON Semiconductor assume any liability arising out of the application or use of any product or circuit, and specifically disclaims any and all liability, including without limitation special, consequential or incidental damages. Buyer is responsible for its products and applications using ON Semiconductor. "Typical" parameters which may be provided in ON Semiconductor data sheets and/or specifications can and do vary in different applications and actual performance may vary over time. All operating parameters, including "Typicals" must be validated for each customer application by customer's technical experts. ON Semiconductor does not convey any license under its patent rights nor the rights of others. ON Semiconductor are not designed, intended, or authorized for use as a critical component in life support systems or any FDA Class 3 medical devices or medical devices with a same or similar classification in a foreign jurisdiction or any devices intended for implantation in the human body. Should Buyer purchase or use ON Semiconductor products for any such unintended or unauthorized application, Buyer shall indemnify and hold ON Semiconductor and its officers, employees, subsidiaries, affiliates, and distributors harmless against all claims, costs, damages, and